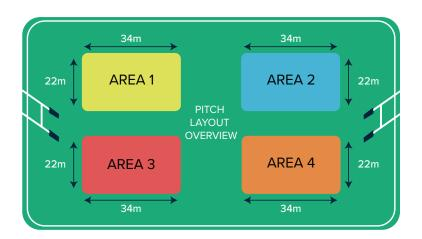
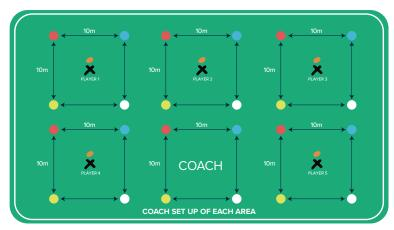


STAYING SAFE



RETURN TO ACTIVITY | SUGGESTED LAYOUT CATCH + PASS





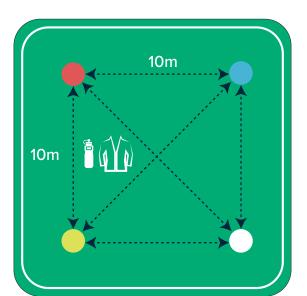
EQUIPMENT

COACHES TO BRING

- 24 Cones
- 5 Rugby Balls
- Sanitizer for cleaning of equipment

PLAYERS TO BRING

- Water Bottle
- Hand Sanitizer
- Players need to come ready to train, no changing rooms available



DIAGRAM

Arrows depict potential lines of run.

This is just a guide as long as social distancing rules are followed coaches can utilise the space as they see fit. Water Bottle and Jacket to be

Water Bottle and Jacket to be placed in a safe place within their own area.

NOTES

Please note that we have worked on 10x10m grids dependant on your space and your team's age group you could easily adjust this to 5x5m or 7x7m grids. Please remember it is imperative to follow social distancing guidelines at all times. Start all players on the same cone within their grid.

For a reminder of the current RFL guidelines for a return to activity click here (https://www.rugby-league.com/coronavirus).

For a reminder of UK Government guidelines please click the link below.





STAYING SAFE



RETURN TO ACTIVITY | UNDER 10 - UNDER 12 CATCH + PASS

WARM-UP (5 MINS)

10 X 10 GRID (ALWAYS HAVE THE BALL)

Using forward, backward, sideways and diagonal movements, within the players own grid.

Put the ball around their waist, then through their legs in a figure of 8 motion and repeat opposite way. Throw the ball up in the air and catch, varying the height of the throw (combinations of ball round waist, through legs, throw ball up and catch). Score a try with two hands, progress to one handed put down. Pick up stationary ball with two hands.

SKILL FOCUS - CATCH + PASS (8 - 10 MINS)

UNDER 10 – UNDER 12

- Throw the ball into the air at different heights and catch the ball, progress to travelling and catching.
- Static pass to partner (minimum 2m apart), practice passing both L to R & R to L. Partner to catch the ball with two hands, early and off the chest. Progress to walk, jog and run.

SKILL TO PLAY (8 - 10 MINS)

- Catch the ball in two hands, off the chest and maintain a good grip on the ball.
- Pass the ball to a player both L to R and R to L, whilst moving.

SKILL CHALLENGE (8 - 10 MINS)

- Can I run with the ball in both my dominant and non-dominant hand?
- How many passes can I make to a target in 45 seconds whilst moving?
- How many early catches can I make from my partner without the ball touching my shirt?











THINK TO PLAY

I want to practice and learn new skills. I know that working away from school/ club will help my development.

MOVE TO PLAY (8 - 10 MINS)

STABILITY

Match, mirror & contrast

OBJECT CONTROL

Perform sequences

LOCOMOTION

Raise the level

LIVE TO PLAY

I spend time practicing skills.

I manage my time to balance sport, training and school/work.



STAYING SAFE



RETURN TO ACTIVITY | UNDER 10 - UNDER 12 CATCH + PASS





